Cryogenics for VTS and HTS facilities

VTS: Vertical Test Stand HTS: Horizontal Test Stand

P K Kush

Head, Cryo-Engineering and Cryo-Module Development Division Raja Ramanna Centre for Advanced Technology Indore

DAE-BRNS Workshop on Technology Development for Superconducting RF Cavities

Choice of Operating Temperature 4.5 K or 2K ?

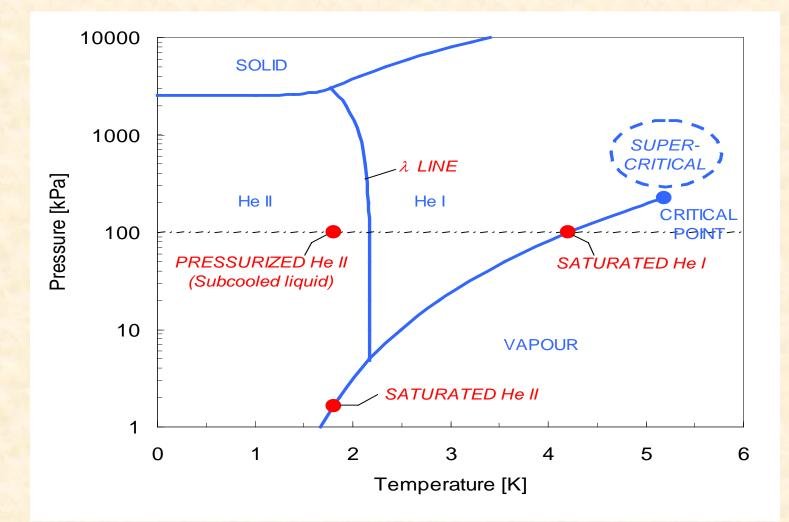
- Superconducting cavities needs cryogenic temperatures for their operation
- Such low temperatures have to be maintained even during operations when cavity is dissipating large amount of heat as much as 30 W at 2K, per cavity in case of CW operation.

Choice of temperature:

- Cavities can be operated at 4.5K or below 2.17K (lambda point)
- \triangleright Decrease BCS resistance & increase unloaded quality factor Q_0 .
- ➢ For Example for CERN's super conducting proton LINAC they have estimated that for 704MHz and 25MV/m, Q_{2K} = 45 x $Q_{4.5K}$

DAE-BRNS Workshop on Technology Development for Superconducting RF Cavities P K Kush

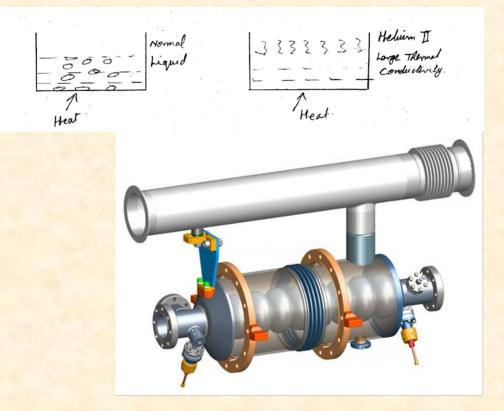
Phase diagram of helium



DAE-BRNS Workshop on Technology Development for Superconducting RF Cavities

Helium-4 Properties below the lambda point

Thermal conductivity increases many times – much higher than that of pure copper at room temperature. [Thermal conductivity of He I is approximately 0.024 W/(m K) whereas He II has 86,500 W/(m K)]




DAE-BRNS Workshop on Technology Development for Superconducting RF Cavities

Choice of Operating Temperature 4.5 K or 2K?

Benefit of Helium II properties, also brings in complications:

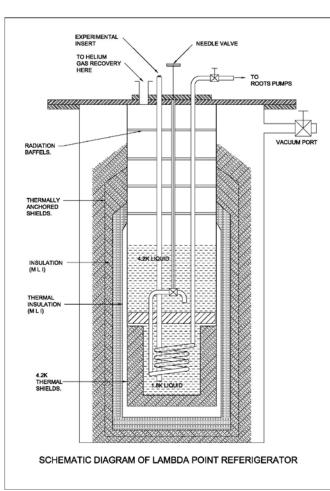
Limit to heat transfer comes from Helium II heat conductivity properties, bath temperature, dimensions of helium vessel and attached tubing. Hence proper sizing of pipes, helium vessel, chimney etc is essential.



- Whole circuit at below atmospheric pressure, a small leak 1mb. l/s will block operation of heat exchangers in few days of operation. Leak tightness crucial.
- ➢ Thermodynamic efficiency is low at 4.5K.

Cost of cryogenic installation is roughly 2 times more for 2K
DAE-BRNS Workshop on Technology Development for Superconducting RF Cavities

Methods of achieving 2K or below



Advantage:

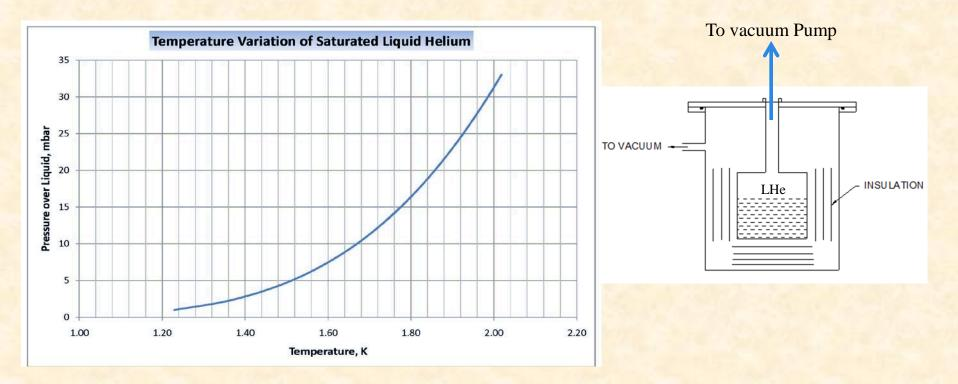
Bulk of liquid helium becomes subcooled liquid – remains at higher pressure: Impurities do not enter due to leaks to atmosphere.

Disadvantage:

Poor long term temperature stability.

DAE-BRNS Workshop on Technology Development for Superconducting RF Cavities

Saturated Vapour Method



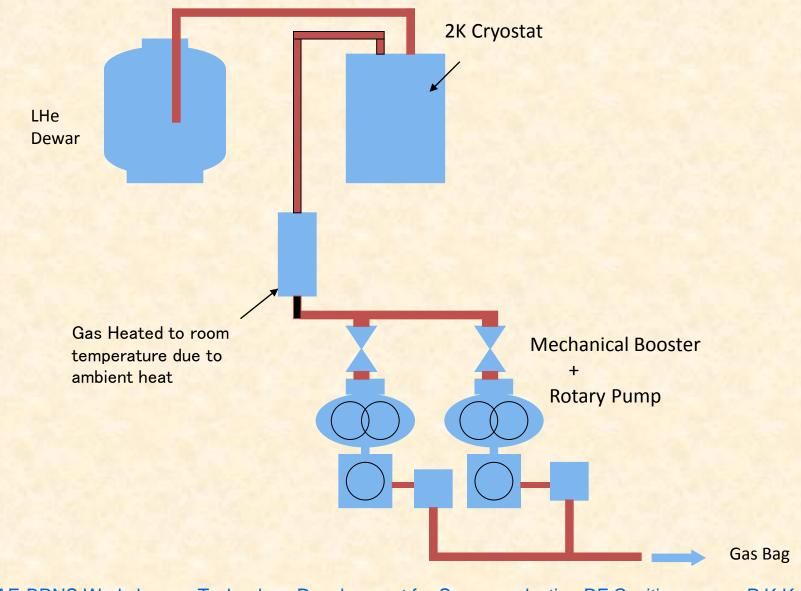
- Advantage: Good temperature stability due to involvement of latent heat. Change in Temperature is linked with change in pressure.
- Disadvantage: System operates at sub atmospheric pressure. Needs Leak tight system.

DAE-BRNS Workshop on Technology Development for Superconducting RF Cavities PK Kush

Refrigeration by Pumping Down 16 15 14 Refrigeration, W 13 Lambda Plate Direct Pumping 12 11 10 9 1.5 2.5 3 3.5 2 4 4.5

Temperature, K


Scheme of VTS 2K Cooling System



DAE-BRNS Workshop on Technology Development for Superconducting RF Cavities

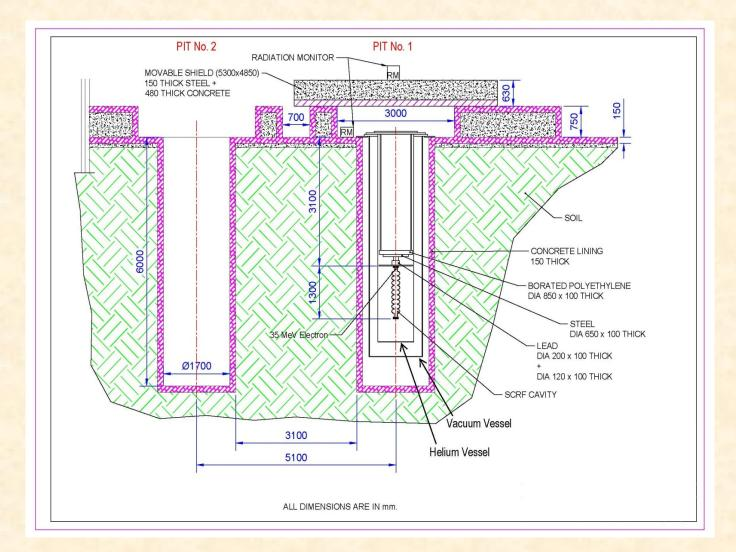
Cryogenic infrastructure for testing SCRF cavities

VTS Cryostat Pit



DAE-BRNS Workshop on Technology Development for Superconducting RF Cavities

Cut away section of cryostat pits



DAE-BRNS Workshop on Technology Development for Superconducting RF Cavities

145 lit/ hr Liquid helium plant with 10,000 lit main Dewar



DAE-BRNS Workshop on Technology Development for Superconducting RF Cavities

2K pumping station

Mechanical booster pumps

Vacuum	pumps			
Vacuum pumps				1.
CP120	112 m³/hr.	Buch		FIRE F
SP250	330 m ³ /hr.		C S S S S S S S S S S S S S S S S S S S	-
Booster pumps				TP
EH1200	1435 m ³ /hr.			0
EH2600	3110 m ³ /hr.			

DAE-BRNS Workshop on Technology Development for Superconducting RF Cavities

Helium Gas Recovery Compressor



Recovery Compressor Capacity: 210 Nm³/hr Motor Power 100 kW

For comparison it takes only 1 ½ minutes to fill a regular cylinder up to 140 bar with this compressor.

This compressor is capable of recovering helium gas when a cooling power of 250 W at 2K is being produced by pumping over liquid helium. Made and supplied by INDIAN Company.

Large Helium Gas Cylinder Banks

Water capacity of each Cylinder: 2,250 liters (= 50 conventional Cylinders) No. of cylinders in each bank: 08 Total Banks: 03 nos (= 1200 conventional cylinders)

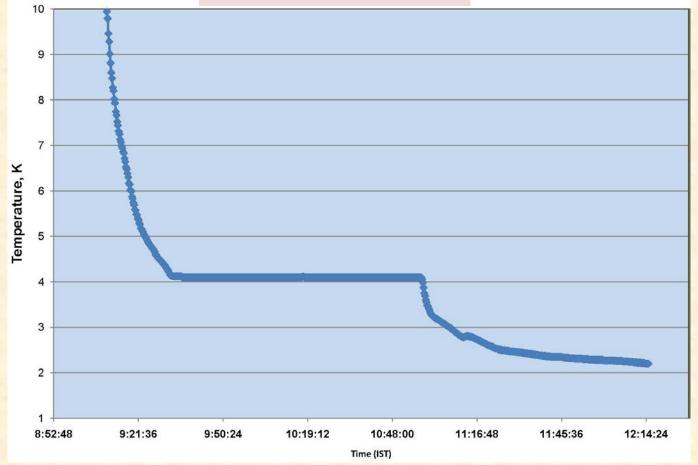
Helium gas evaporated from 10,000 liters of liquid helium can be stored in these cylinder banks at 140 bar Cylinder banks made by M/s Everest Kanto Cylinders Ltd., INDIA)



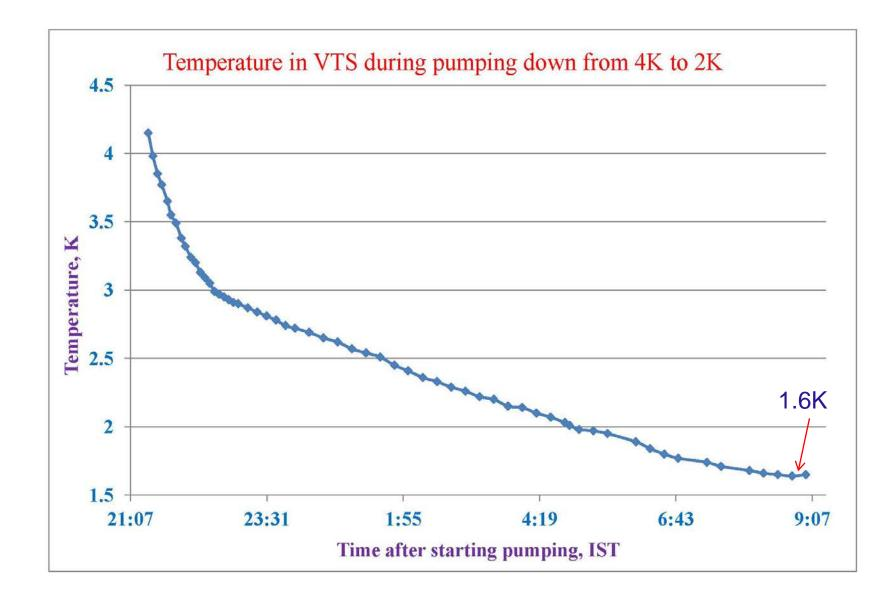
DAE-BRNS Workshop on Technology Development for Superconducting RF Cavities

Cryogenic Operation of Vertical Test Cryostat

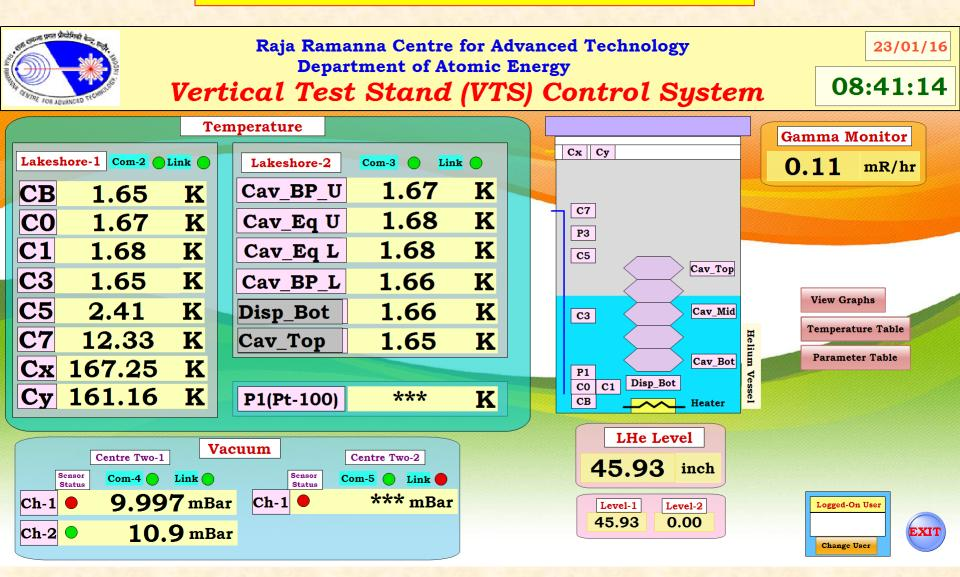
This facility is operational since November 15, 2013. Result of first test



DAE-BRNS Workshop on Technology Development for Superconducting RF Cavities




Minimum temperature in VTS during testing



DAE-BRNS Workshop on Technology Development for Superconducting RF Cavities

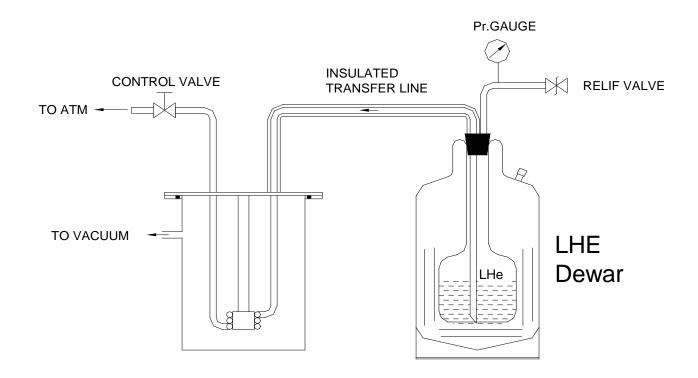
Bare SRF after qualifying in the VTS test is dressed with helium vessel, mechanical tuner, RF power coupler etc.





DAE-BRNS Workshop on Technology Development for Superconducting RF Cavities

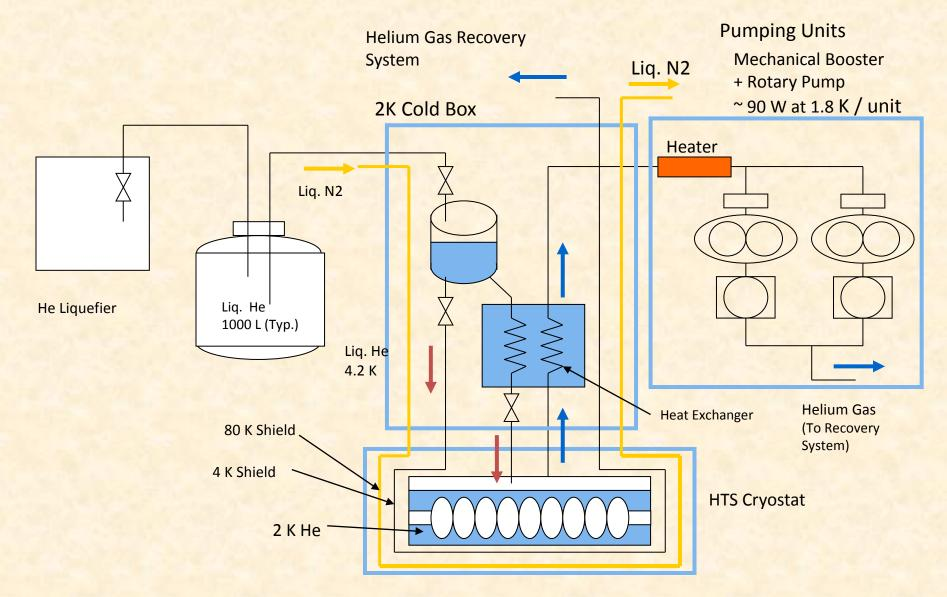
Simplified scheme for a continuous cryostat



CONTINUOUS FLOW CRYOSTAT.

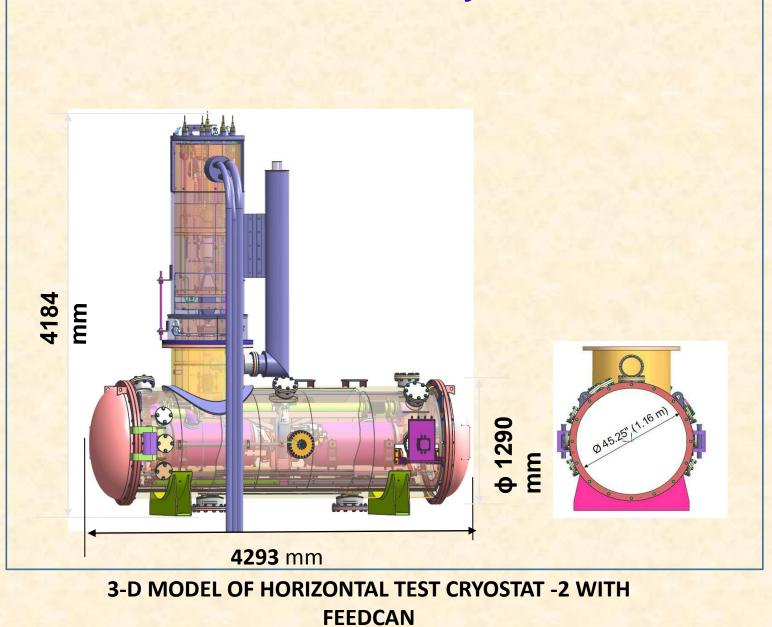
DAE-BRNS Workshop on Technology Development for Superconducting RF Cavities

Scheme for 2K Cooling System for HTS Cryostat



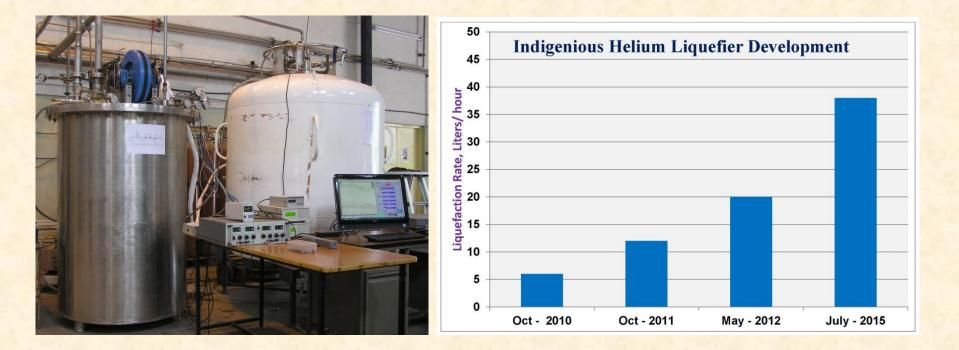
DAE-BRNS Workshop on Technology Development for Superconducting RF Cavities

3-D Model of HTS Cryostat



Indigenous Helium Liquefier Development

Helium was liquefied in indigenous system on October 2010. This was for the first time in the country. Gradually its capacity was increased to 35 lit/ hr. Now trails are in progress for 50 lit/ hr liquefier



DAE-BRNS Workshop on Technology Development for Superconducting RF Cavities

Development of Heat exchangers for helium liquefier



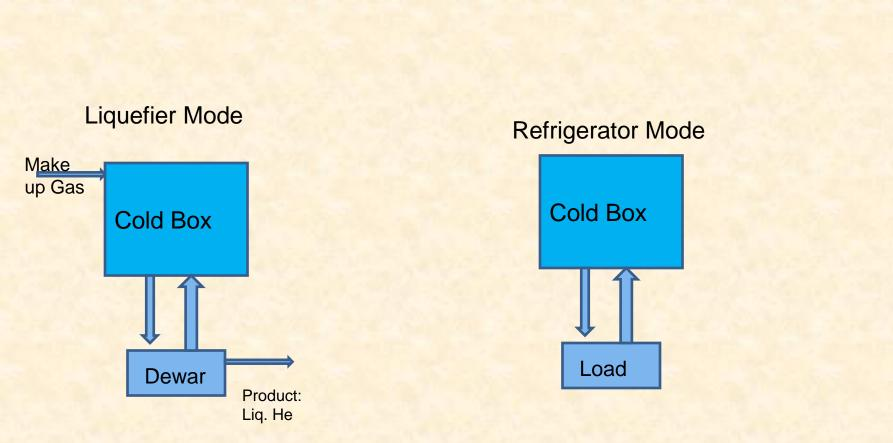




State of the art Brazed Aluminium Plate fin Heat Exchangers

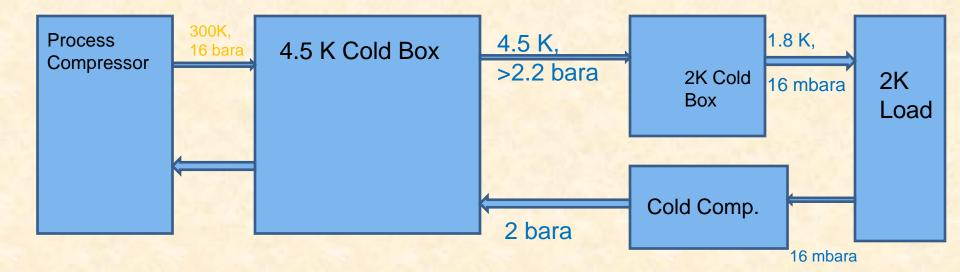
DAE-BRNS Workshop on Technology Development for Superconducting RF Cavities

Large size 2 K Refrigerators



DAE-BRNS Workshop on Technology Development for Superconducting RF Cavities

Schematic of a 2K Refrigerator



DAE-BRNS Workshop on Technology Development for Superconducting RF Cavities

Thank you

DAE-BRNS Workshop on Technology Development for Superconducting RF Cavities